

## FL2100 SERIES | LED FLOOD LIGHT

Job Name:

#### **FEATURES**

- Delivers bright uniform light at a wide 120° beam angle
- Long 50,000 hour rated life reduces maintenance and replacement costs
- Instant start, flicker free and low heat output
- · Trunnion mounting option for easy installation or retrofits
- High efficacy up to 130LPW
- Suitable for wet location: IP65

#### **CONSTRUCTION**

- Die cast aluminum heat sink for low weight and thermal performance
- Reflector and tempered glass allows maximum light illumintion and zero light blockage
- Durable powder coating for corrision resistance
- · Stainless steel hardware making luminaire robust
- Trunnion mounting option for easy installation or retrofits

#### **ELECTRICAL**

- Accommodates 120-277VAC at 50/60Hz
- · Easily access wiring for quick installation
- Integrated with Mean Well XLG Series Power Supply for superior performance with minimal failure ratio
- Power factor more than 0.9
- Total Harmonic Distortion less than 20%
- Operating temperature: -40°F (-40°C) to +104°F (+40°C)

#### **LIGHT SOURCE**

- . 3030 Lumileds Chips delivers bright, white light and excellent uniformity
- Provides wide 120° beam angle
- Luminaire rated for long 50,000 hour life
- Light engine's available in 3000K, 4000K, 5000K, 6000K and 6500K
- High efficacy up to 130LPW
- Superior color rendering index, more than 80+

#### **PRODUCT IMAGE**



#### **APPLICATIONS**

Parking Area, Area Security Lighting, Building Facades, Campuses

#### **WARRANTY**

 5-Year limited warranty. Please refer www.highlineled.com/ for complete warranty terms and conditions.

#### **LISTINGS**

- ETL Listed
- Wet Location Rated











## **ORDERING INFORMATION**

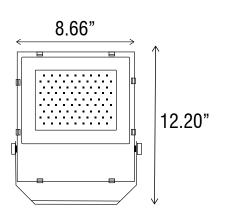
**EXAMPLE ORDERING NUMBER:** FL2100-D-120-200-65-80-BK-120

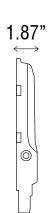
Family	Dimming	Input	Power/Lumens	CCT	CRI	Finish	Beam Angle	Options
FL2100	<b>D</b> - Dimming	<b>120</b> - 120V	<b>50 -</b> 50W, 6500LM	<b>30</b> - 3000K	<b>80</b> - 80 CRI	BK - Black	<b>120</b> - 120 Degree	Blank - Not required
	ND - Non-Dimming	<b>277</b> - 277V	<b>100 -</b> 100W, 13000LM	<b>40</b> - 4000K	<b>90</b> - 90 CRI			EM08 - 8W 90Mins EM Backup
		<b>UNV</b> - Universal	<b>150 -</b> 150W, 19500LM	<b>50</b> - 5000K				EM15 - 15W 90Mins EM Backup
			<b>200 -</b> 200W, 26000LM	<b>60</b> - 6000K				
				<b>65</b> - 6500K				

# FL2100 SERIES | LED FLOOD LIGHT

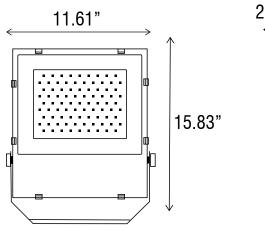
### **DIMENSIONS**

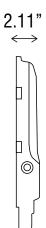
50W



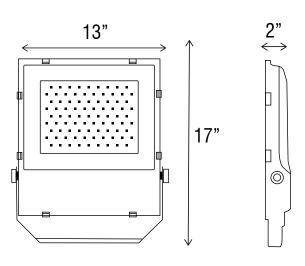


100W





150W



**200W** 

